ALICE IN F©CUS



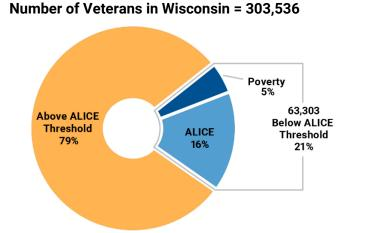
FINANCIAL HARDSHIP AMONG VETERANS: WISCONSIN

In 2019, there were 303,536 military veterans in Wisconsin. Overall, a majority of them have fared better economically than nonveterans, in line with a belief that our nation must meet veterans' basic needs given their service and sacrifice.

Yet in 2019, a substantial 63,303 of those who served our country struggled to make ends meet in Wisconsin. According to the Federal Poverty Level (FPL), 5% of veterans in Wisconsin (14,788) lived in poverty in 2019. But <u>United For ALICE</u> data shows that another 16% (48,515) — more than three times as many — were also experiencing financial hardship, in households that earned above the FPL but not enough to afford the basics in the communities where they lived.

The reality is that more than one-fifth (21%) of all veterans in Wisconsin lived in a household with income below the <u>ALICE Threshold of Financial</u> <u>Survival</u> in 2019. This includes households in poverty as well as those who were **ALICE**: Asset Limited, Income Constrained, Employed. ALICE households don't earn enough to afford housing, child care, food, transportation, health care, a smartphone plan, and taxes – the basics needed to live and work in the modern economy (see Key Terms, pg. 2). This ALICE in Focus Research Brief shows that there are veterans below the ALICE Threshold of all ages, races/ethnicities, and educational levels, in a variety of living arrangements and employment situations, across Wisconsin, and in every state. The share of veterans below the ALICE Threshold in 2019 ranged from 21% in Wisconsin to 36% in Louisiana.

Veterans by Household Financial Status, WI, 2019



Note: This research uses American Community Survey Public Use Microdata Samples (ACS PUMS) and focuses on veterans, whose ALICE status is determined by their household's income compared to local cost of living. The data does not include veterans who are unhoused or living in group quarters. In this Brief, percentages are rounded to whole numbers for ease of reading, which may result in percentages totaling 99% or 101%. All numbers are presented in the <u>ALICE Veterans Data Dashboard</u>.

Sources: ALICE Threshold, 2019; U.S. Census Bureau, American Community Survey, PUMS, 2019



KEY FINDINGS

- Of the 303,536 veterans in Wisconsin in 2019, 5% were below the FPL, and an additional 16% — more than three times as many — were ALICE.
- While there are veterans from all racial/ethnic groups in Wisconsin, economic inequities persist: 34% of Black veterans, and 26% of veterans of two or more races lived in households below the ALICE Threshold, compared to 13% of Asian, 16% of Hispanic, and 20% each of American Indian/Alaska Native and White veterans.
- In 2019, nearly two-thirds (65%) of veterans in Wisconsin over the age of 25 had not completed postsecondary education. Of veterans who graduated from high school but had not completed post-secondary education, 24% were below the ALICE Threshold.
- Veterans with disabilities faced higher rates of financial hardship in Wisconsin: 32% lived in a household with income below the ALICE Threshold, compared to 16% of veterans without disabilities.
- In Wisconsin, only 46% of veterans below the ALICE Threshold and 39% of veterans with disabilities below the Threshold had high-speed internet access in 2019.

DEFINING VETERAN STATUS

In this Brief, veterans are defined as those who were "on active duty in the past, but not now" as reported in the 2019 <u>U.S. Census Bureau's American Community Survey</u> (ACS). This ALICE research uses the ACS definition and dataset because it is the only public source that includes both veteran status and the information needed to determine a person's ALICE household status — their household composition, income, and location. The ACS asks whether each member of a household has ever served on active duty in the U.S. Armed Forces, Reserves, or National Guard, as outlined in the table below.

Military Service, Wisconsin, 2019	Total Number	Percent Below ALICE Threshold (Poverty + ALICE)	
Veteran: On active duty in the past, but not now	303,536	21%	
Only on active duty for training in Reserves/National Guard	73,091	18%	
On active duty	2,925	8%	

Note: Only one response allowed per person; categories are mutually exclusive.

This ALICE in Focus analysis does not include:

- Veterans living in Census-defined "group quarters": This includes 2,447 veterans in Wisconsin living in noninstitutional group quarters (such as college dormitories or group homes) and 7,778 in institutional group quarters (such as nursing homes or correctional facilities). Because the cost of living in these settings differs substantially from the cost of living in a household, the ALICE status of these veterans cannot be determined.
- Veterans experiencing homelessness: The ACS does not fully capture veterans who are not living permanently in households. However, the U.S. Department of Housing and Urban Development's <u>Point-In-Time Estimate of</u> <u>Homelessness</u> reported 337 homeless veterans in Wisconsin in 2020.

Key Terms

- Veteran: A person who is not on active duty with the U.S. military but was in the past. This does not include people who were only on active duty for training in the Reserves/National Guard.
- ALICE: Asset Limited, Income Constrained, Employed – households that earn above the Federal Poverty Level (FPL) but cannot afford the basic cost of living in their county. While the FPL for a family of four in 2019 was \$25,750, the average bare-minimum cost of living for a family according to the ALICE Household Survival Budget was just over \$68,000 in Wisconsin. Despite struggling to make ends meet, ALICE households often do not qualify for public assistance.
- ALICE Threshold: Derived from the Household Survival Budget, the average income that a household needs to afford housing, child care, food, transportation, health care, and a smartphone plan, plus taxes. Calculated for various household types for every U.S. state and county.
- Below ALICE Threshold: Includes people in poverty-level and ALICE households combined.

ALICE Veterans Data Dashboard

Visit the ALICE Veterans Data Dashboard to explore more than 100 variables related to veterans in financial hardship by:

- State, regional, and local geographies
- Demographic categories including age, race/ethnicity, sex, and education
- Household characteristics like work status
 and living arrangements
- Access to key resources

Visit UnitedForALICE.org/Focus-Veterans

Throughout this Brief, the two primary groups being compared are veterans (on active duty in the past, but not now) and those who never served. This Brief does not include analysis of those currently on active duty or those only on active duty for training in the Reserves/National Guard; additional research may provide interesting findings about hardship in these groups.

DEMOGRAPHICS

Veterans span all categories of age, sex, race/ethnicity, national origin, disability status, educational level, living arrangements, and work status. Nationally, veterans are less likely to have income below the ALICE Threshold (27%) than those who never served in the military (35%); the same is true in Wisconsin (21% of veterans vs. 24% of those who never served). However, veterans from certain demographic groups - including those that have faced a long history of systemic racism and sexism both within and outside the military - have higher rates of financial hardship. Nationally, compared to veterans overall, there are increased rates of financial hardship for veterans who are female; are Black, Indigenous, and other people of color; have a disability; and/or were born outside of the U.S., as well as for other groups like lesbian, gay, bisexual, transgender, and gueer (LGBTQ+) individuals - who are not fully represented in the ACS data. The intersectionality of these demographic groups further increases financial hardship for veterans with more than one of these identities.

Age

While there are veterans of all ages, older people are more likely to have served because the draft, which lasted from 1948 to 1973, required eligible males to serve. More than half (56%) of veterans in Wisconsin were age 65 and older in 2019. Of these senior veterans, 85,038 were age 65–74 and 83,745 were age 75 and older. Among veterans age 64 and under, 92,985 were age 45–64, 37,939 were age 25–44, and 3,829 were age 17–24.



By age, the oldest veterans faced the highest rates of financial hardship: 29% of those age 75 and older were below the ALICE Threshold in 2019, compared to 23% or less for veterans in all other age groups. But at all ages, in 2019, veterans were less likely to face financial hardship than their counterparts who never served.

Veterans by Age, Wisconsin, 2019	Percent Veterans Below ALICE Threshold	Percent Never Served Below ALICE Threshold	
17-24 Years	17%	30%	
25-44 Years	23%	25%	
45-64 Years	11%	16%	
65-74 Years	22% 25%		
75+ Years	29%	40%	

Sex

In 2019, the ACS included only one question on sex with only two options — "male" or "female" — and respondents were not able to report gender identity or sexual orientation. The ALICE data reflects these limited options.

Overall, in 2019, 92% of veterans in Wisconsin were male (279,170), with only 24,366 female veterans. While the percentage of women in the military has grown steadily over the last few decades, they <u>continue to be under-represented</u>, <u>especially in positions of leadership</u>. Efforts are underway to encourage the participation of women in the armed forces, including strengthening career paths, supporting continuity of service for women after having children, and amplifying women's military experiences and successes in recruitment efforts.

The rate of financial hardship was slightly higher for female veterans: 24% of female veterans were below the ALICE Threshold, compared to 21% of male veterans. And while the rate of financial hardship was the same for male veterans and males who never served (both 21%), the rate for females who never served was higher, at 26%.

Neither the ACS nor the military report data on LGBTQ+ service members or veterans. However, research by other organizations estimate that there are <u>approximately one million lesbian, gay, bisexual,</u> <u>and transgender veterans</u> in the U.S. The easing of <u>discriminatory policies</u> against LGBTQ+ service personnel has contributed to a more diverse military. However, many military policies related to LGBTQ+ service members are still in flux, and LGBTQ+ people both within and outside of the armed forces continue to face <u>systemic challenges</u>, such as discrimination in employment, higher rates of mental health conditions, and limited access to LGBTQ+ inclusive health care and community services.

Race/Ethnicity and Nativity

People of all racial/ethnic groups serve in the military, and <u>those who have served since 9/11 are even more</u> <u>diverse than their predecessors</u>. In 2019, veterans in Wisconsin were 92% White, 4% Black, 2% Hispanic, and 1% each American Indian/Alaska Native, Asian, and of two or more races. The largest number of veterans below the ALICE Threshold were found in the largest racial/ethnic populations: predominantly White (57,164), Black (3,657), and Hispanic (1,121).



Yet by percentage, Black veterans and veterans of two or more races faced higher rates of financial hardship as a result of <u>persistent racism</u>, <u>discrimination</u>, <u>and systemic</u> <u>barriers</u> that limit these veterans' access to resources and opportunities for financial stability. In Wisconsin in 2019, 34% of Black veterans, and 26% of veterans of two or more races lived in households below the ALICE Threshold, compared to 13% of Asian, 16% of Hispanic, and 20% each of American Indian/Alaska Native and White veterans.

These disparities in financial hardship were mirrored in the general population, but for veterans, they were a particular extension of <u>the unequal distribution of the</u> housing, training, and employment protections promised in the post-WWII G.I. Bill. In 2019, however, veterans across all racial/ethnic groups were still less likely to face financial hardship than their counterparts who never served, except for White veterans and White veterans who never served, who had the same rate.

Veterans by Race/Ethnicity, Wisconsin, 2019	Percent Veterans Below ALICE Threshold	Percent Never Served Below ALICE Threshold	
American Indian/Alaska Native	20%	42%	
Asian	13%	26%	
Black	34%	50%	
Hispanic	16% 41%		
Two or More Races	26%	27%	
White	20%	20%	

Note: All racial categories except Two or More Races are for one race alone. The Hispanic group may include veterans of any race.

Whether an individual was born outside of the U.S. also has an impact on veteran hardship. Veterans born outside of the U.S. made up only 2% of all veterans in Wisconsin in 2019 but were slightly more likely to be below the ALICE Threshold (24%) than veterans born in the U.S. (21%).

Disability Status

As a result of medical advances, military personnel are now more likely to survive a significant injury in combat, thereby <u>increasing the number of veterans living with</u> <u>service-related disabilities</u>. In 2019, 24% of veterans in Wisconsin reported a service-related disability as defined by having a U.S. Department of Veterans Affairs (VA) disability rating. More generally, almost one-third of veterans (29%) reported having a disability (whether service-related or not), defined by the ACS as a cognitive, hearing, vision, or ambulatory disability, or one that makes self-care or independent living difficult.

Overall, veterans with disabilities were more likely to face financial hardship in 2019: 32% lived in a household with income below the ALICE Threshold, compared to 16% of veterans without disabilities. The rate of financial hardship for veterans with service-related disabilities (19%) was closer to that of veterans without disabilities. And the rate of financial hardship for all veterans with disabilities (whether service-related or not) was much lower than for people with disabilities in Wisconsin who never served (44%). This is in part a reflection of the additional services many veterans with disabilities receive — such as <u>disability compensation for those with</u> <u>service-related disabilities</u>, and other benefits from the VA — as well as broader public assistance programs like <u>Supplemental Security Income</u> (SSI), <u>Social Security</u> <u>Disability Insurance</u> (SSDI), and Medicaid.

In 2019, the number of veterans with disabilities in Wisconsin increased with age, from just over 7,300veterans with disabilities under the age of 45 to nearly 41,800 who were age 75 and older. Yet the rate of financial hardship was highest for the youngest veterans with disabilities: 62% of veterans with disabilities age 17–24 were below the ALICE Threshold, compared to 32% of veterans with disabilities age 65–74 and 34% of veterans with disabilities age 75+.

Among veterans with disabilities, there were also differences in financial hardship by race/ethnicity: 8% of Asian veterans, 13% of Hispanic veterans, 31% of American Indian/Alaska Native veterans, 32% of White veterans, 44% of veterans of two or more races, and 49% of Black veterans with disabilities were below the ALICE Threshold.

Educational Attainment

In 2019, veterans in Wisconsin were more likely than those who never served to have a high school diploma (95% vs. 93%). These findings are not surprising, as a high school diploma or equivalent is part of the <u>enlistment criteria</u> for the armed forces.

Yet because the majority of veterans enroll in the military soon after high school, it generally takes them <u>longer to</u> <u>attain post-secondary educational goals</u>. In 2019, nearly two-thirds (65%) of veterans in Wisconsin age 25 and over had not completed post-secondary education, despite <u>VA benefits that help veterans with educational</u> <u>needs</u> — like paying college tuition, finding the right school or training program, and getting career counseling. Sixty percent had only a high school diploma or equivalent in 2019, compared to 49% of those who never served. Among people who achieved a postsecondary degree, veterans were more likely than those who never served to attain an associate degree (34% vs. 26%) but less likely to earn a bachelor's degree (42% vs. 49%).

Financial hardship decreased with higher levels of education for both veterans and people who never served, but which group had the higher rate varied. For example, 24% of veterans age 25 and older who graduated high school but didn't complete postsecondary education were below the ALICE Threshold in Wisconsin in 2019, compared to 28% of those who never served. Yet among people in this age group with an associate or bachelor's degree, 15% of veterans and 12% of people who never served were below the Threshold. Educational disparities by race/ethnicity persisted among veterans. For example, in 2019, 12% of Black and 20% of Hispanic veterans in Wisconsin had a bachelor's degree or above, compared to 24% of White veterans.

There were also disparities by sex. For both male and female veterans in Wisconsin, the rates of financial hardship decreased with higher levels of education. Yet female veterans (age 25 and older) at every educational level past high school were more likely to be below the ALICE Threshold than male veterans in this age group. For example, in 2019, 31% of female veterans with an associate degree were below the Threshold compared to 15% of males, while 15% of female veterans with a bachelor's degree were below the Threshold compared to 13% of males.

Work Status

Employment: In Wisconsin in 2019, there were 106,934 veterans age 17–64 in the labor force, accounting for 4% of the total labor force population. A substantial 82% of all Wisconsinites age 17–64 were in the labor force, but veterans in this age group were more likely to have the stability of full-time employment (84%) than those who never served (78%).



Whether working full or part time, veterans were less likely to be below the ALICE Threshold than people who never served: 7% of veterans working full time were below the Threshold, compared to 13% of full-time workers who never served. For veterans who worked part time, the rate was 23%, compared to 30% for parttime workers who never served.

Overall, veterans facing financial hardship were concentrated in occupations with low median hourly wages. In 2019, the some of the most common occupations for veterans below the ALICE Threshold in Wisconsin included janitor (median hourly wage of \$12.97), food preparation/serving supervisor (\$14.86), customer service representative (\$17.69), delivery/sales driver (\$16.58), and security guard (\$13.79). Of these jobs, veterans working as customer service representatives and food preparation/serving supervisors had the highest rates of financial hardship, with 26% and 70% below the Threshold, respectively.

Military service can also impact employment and advancement opportunities for spouses and partners. For example, nationally, military spouses (nearly 90% of whom are female) are <u>more likely to be unemployed or</u> <u>underemployed</u> compared to their civilian peers. Even after their spouses' service has ended, challenges – like frequent relocation during prime earning years – can <u>limit career advancement and overall earnings</u>.

Unemployment: Thanks to public and private efforts to prioritize hiring for veterans, there was a relatively low veteran unemployment rate in Wisconsin in 2019 (2%), slightly lower than for people who never served (3%). And unemployment rates for veterans with disabilities were lower than for people with disabilities who never served (3% vs. 5%). Nonetheless, many veterans with disabilities face <u>barriers to employment</u>, including discrimination, accessibility issues, income and asset limits for public benefits programs, and transportation challenges.

Out of Labor Force: Just over one-fifth (21%) of veterans in Wisconsin age 17–64 (27,819) were out of the labor force (not employed and not looking for work) in 2019, slightly higher than the rate for those who never served (18%). Yet veterans out of the labor force were far less likely to be below the ALICE Threshold than those who never served (34% vs. 45%).

In Wisconsin in 2019, 48% of veterans with disabilities (age 17-64) were out of the labor force compared to 14% of veterans without disabilities. However, veterans with disabilities (age 17-64) were still more likely to be working than people with disabilities who never served (49% vs. 44%).

Seniors: Seniors (age 65 and over) in Wisconsin are staying in the labor force longer, and in 2019, 16% of senior veterans were in the labor force (lower than the rate for seniors who never served, at 19%). Of seniors in the labor force in Wisconsin, rates of financial hardship were similar for veterans and those who never served (13% of senior veterans were below the ALICE Threshold vs. 12% of seniors who never served).

Support Workers for Veterans: Many veterans, especially older veterans and those with disabilities, rely on <u>direct care workers</u> or <u>direct support professionals</u>, who provide support for essential activities. For years, both fields have faced significant challenges hiring and retaining staff, a situation made even more difficult by the pandemic as providers compete with offers of less demanding entry-level work at higher wages. For example, in the direct care field, made up of workers who are <u>primarily women and people of color, and often</u> <u>immigrants</u>, staffing challenges were heightened during the pandemic as workers faced increased <u>levels of</u> <u>uncertainty and physical and mental stress</u>. In Wisconsin in 2019, personal care aides earned \$11.80 per hour. Of personal care aides, 743 were themselves veterans, with 36% below the ALICE Threshold.

Living Arrangements

Veterans who are ALICE live in households of varying size and composition. Both of these factors impact financial stability, as do marital status and presence of children.

Nearly two-thirds (65%) of veterans in Wisconsin (198,679) were married in 2019, 28% (86,020) were single, and 6% (18,837) were in an unmarried partnership. Rates of financial hardship differed across these groups: 17% of married veterans, 22% of veterans in unmarried partnerships, and 29% of single veterans were below the ALICE Threshold in 2019.

Nationally, having children increased the likelihood of financial hardship for veterans, but this was not the case in Wisconsin. Of the 48,035 veterans living in households with children in Wisconsin in 2019, 20% were below the ALICE Threshold, compared to 21% of all veterans.

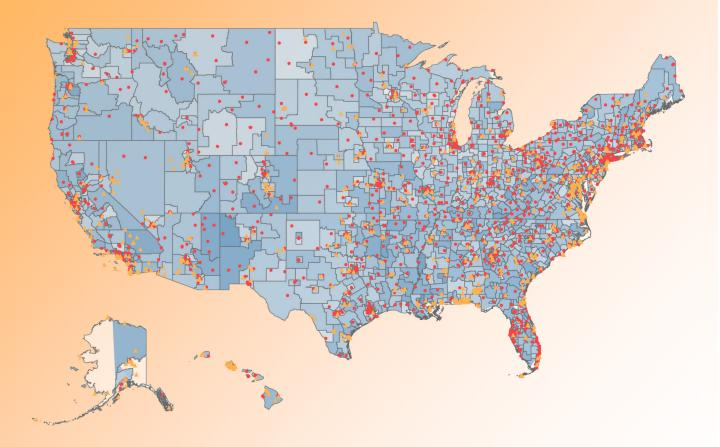
Veterans in Wisconsin age 17–24 were far less likely to live with their parents than their peers who never served (28% vs. 57%).

Overall, the most common household size for veterans in Wisconsin was two people (the same as for people who never served). However, 61,507 veterans (20% of all veterans) lived alone in Wisconsin in 2019. Veterans with disabilities in the state were more likely than veterans without disabilities to live alone: Nearly 21,600 veterans with disabilities lived alone in 2019. And veterans who lived alone were more likely to be below the ALICE Threshold (32%) than veterans who lived with one or more other people (18%).

Senior veterans (age 65+) in Wisconsin lived alone at higher rates than veterans age 17–64 (23% vs. 17%). And senior veterans who lived alone were more likely to be below the ALICE Threshold (36%) than those living with one or more other people (23%).

ALICE VETERANS, MILITARY BASES, AND VHA FACILITIES

Nationwide, there are approximately 200 military bases (and thousands of additional military facilities) covering more than 25 million acres. These bases and facilities are used for research, education, training and housing troops, and maintaining and testing weapons systems. They often provide employment for active-duty personnel as well as civilians, many of whom are veterans. In addition, <u>Veterans Health Administration</u> (VHA) facilities are important to the <u>well-being</u> of veterans. <u>Visit the Local Maps tab</u> of the *ALICE in Focus: Veterans* webpage to explore where veterans live, and how their financial hardship varies by location and proximity to military bases (gold triangles) and VHA facilities (red dots).



Across the country, there are on average 69 veterans per 1,000 people. Communities adjacent to the following large bases have rates over 100 veterans per 1,000 people:

- Eglin Air Force Base in Holt, FL
- Fort Bliss in El Paso, TX
- Fort Campbell in Clarksville, TN
- Fort Drum in Evans Mills, NY

- Fort Hood in Killeen, TX
- Fort Polk in Vernon Parish, LA
- Joint Base McGuire-Dix-Lakehurst in New Hanover, NJ

Service Era

Financial hardship among veterans in 2019 also differed according to the periods of time during which they served, including both periods of conflict and peacetime. The ACS groups veterans by their military service era, as shown in the table below.

Veterans by Service Era, Wisconsin, 2019	Total Number of Veterans	Percent Below ALICE Threshold (Poverty + ALICE)
Post-9/11 Era (September 2001 to December 2019)	36,065	20%
Persian Gulf War Era (August 1990 to August 2001)	30,240	13%
Between Gulf and Vietnam (May 1975 to July 1990)	45,536	14%
Vietnam Era (August 1964 to April 1975)	110,074	22%
Between Korea and Vietnam (February 1955 to July 1964)	29,182	29%
Korean War (July 1950 to January 1955)	24,069	33%
Between Korea and WWII (January 1947 to June 1950)	1,299	33%
World War II (December 1941 to December 1946)	5,463	37%
More than one era	21,608	11%

Note: This table shows how many veterans served only in the era listed; those serving in more than one period are grouped together in the last row. The number of veterans in each group and the percentage who were below the ALICE Threshold represent 2019 point-in-time data. They do not represent the total number of people who served in each period, nor the financial hardship experienced during service.

The largest number of veterans in Wisconsin served during the Vietnam Era (110,074), followed by those who served between the Gulf War and Vietnam (45,536) and those who served in the Post-9/11 Era (36,065). Overall, veterans from the earliest service periods experienced higher rates of hardship in 2019 than veterans from more recent time periods. For each service period from the Vietnam Era through the Post-9/11 Era, 22% of veterans or less were below the ALICE Threshold, compared to 33% of Korean War veterans and 37% of World War II veterans. The lowest rate of financial hardship was for those who served in the Persian Gulf War Era (13%), who were more likely to be in their prime working years in 2019.

Age and the presence of a disability are both linked to higher rates of financial hardship. Because rates of disability increase with age, it is not surprising that the percentage of veterans with disabilities in Wisconsin is highest among those who served in earlier periods: 91% of World War II veterans, 60% of Korean War veterans, and 28% of Vietnam Era veterans had disabilities in 2019, compared to 18% of those who served since 1990.

Longer-term military service is linked to greater likelihood of financial stability. Of the 21,608 veterans who served in more than one service era, 11% were below the ALICE Threshold in Wisconsin, a lower rate than for any single era of service. This may in part be due to steady employment, as well as <u>military financial</u> <u>benefits</u> (including housing subsidies, and free college for themselves or a spouse or child) that allow these veterans to save money so that they can take advantage of further cost savings, such as low-cost retirementsavings plans and no-money-down mortgages. In addition, those who have completed 20 years of active service are eligible for additional <u>retirement benefits</u>.

While women have long volunteered to protect their country, their integration into the armed services only started after WWII and has advanced slowly. The first legislation allowing women into the military passed in 1948, but women were only permitted into the military service academies starting in the 1970s, and it wasn't until the 1990s that they could fly combat missions or serve on Navy combat ships. The largest number of female veterans in Wisconsin served in the Post-9/11 Era (6,564), followed by the period between the Gulf War and Vietnam (5,630). Differences in financial hardship by sex varied by service era. For example, 18% of female Vietnam veterans were below the ALICE Threshold in Wisconsin in 2019, compared to 22% of males. For those who served Post-9/11, 33% of female veterans were below the Threshold, compared to 18% of males.

There were also gaps by race/ethnicity for veterans from each period of service. For example, among Vietnam veterans in Wisconsin, 21% of White veterans were below the ALICE Threshold, compared to 34% of Hispanic, 38% of Black, and 41% of American Indian/Alaska Native veterans.

Veterans by Household Financial Status and Key Demographics, Wisconsin, 2019

	TOTAL	BELOW ALICE Threshold	POVERTY	ALICE ABOVE ALICE THRESHOLD		
VETERANS	303,536	63,303	5% 16%	79%		
AGE						
17-24 Years	3,829	633	10% 7%	83%		
25-44 Years	37,939	8,601	5% 17%	77%		
45-64 Years	92,985	10,630	5% 7%	89%		
65-74 Years	85,038	19,004	4% 18%	78%		
75+ Years	83,745	24,435	5% 24%	71%		
SEX		I				
Female	24,366	5,738	8% 16%	76%		
Male	279,170	57,565	<mark>5%</mark> 16%	79%		
DISABILITY STATUS						
With a Disability	89,218	28,730	8% 24%	68%		
Without a Disability	214,318	34,573	<mark>4% 12</mark> %	84%		
RACE/ETHNICITY						
American Indian/ Alaska Native	2,801	566	13% 7%	80%		
Asian	1,693	214	13%	87%		
Black	10,730	3,657	16% 18%	66%		
Hispanic	7,102	1,121	1% 15%	84%		
Two or More Races	2,276	581	4% 22%	74%		
White	278,852	57,164	<mark>4%</mark> 16%	80%		
EDUCATIONAL ATTAINN	IENT					
12 th Grade or Lower	14,365	5,654	8% 32%	61%		
High School Graduate	180,271	43,537	5% 19%	76%		
Associate or Bachelor's Degree	79,821	11,695	4% 11%	85%		
Master's or Doctoral Degree	25,250	1,784	1% 6 <mark>%</mark>	93%		
WORK STATUS						
Employed Full Time	89,950	5,887	<mark>1% 5%</mark>	93%		
Employed Part Time	13,814	3,142	9% 14%	77%		
Unemployed	3,170	1,493	19% 28%	53%		
Not in Labor Force	27,819	9,342	13% 20%	66%		

Note: Percentages are rounded to whole numbers for ease of reading, which may result in percentages totaling 99% or 101%. The groups shown in this figure overlap across categories (Age, Sex, Disability Status, Race/Ethnicity, Educational Attainment, and Work Status). Sex includes the sex reported by the respondent for household members; the ACS only includes the options "male" or "female." All racial categories except Two or More Races are for one race alone. The Hispanic group may include veterans of any race. The Educational Attainment category includes veterans age 25+ and is based on highest level of educational attainment. The Work category includes only veterans age 17–64. View more on the <u>ALICE Veterans Data Dashboard</u>.

Sources: ALICE Threshold, 2019; U.S. Census Bureau, American Community Survey, PUMS, 2019

ACCESS TO RESOURCES

Despite public and private programs that support veterans in areas such as employment, housing, access to health services, education, and public transportation, some veterans still lack access to basic resources. This is especially true for veterans with disabilities or mental health issues who need accessible services. Veterans below the ALICE Threshold are more likely to lack access to stable housing, health insurance, and reliable technology. At the same time, many veterans who struggle to afford the basics are not eligible for public assistance programs. When these household necessities are at risk, there are both <u>short- and</u> <u>long-term cumulative consequences</u>.

Stable Housing

Housing stability has a profound positive impact on overall well-being. People who live in owner-occupied housing are <u>less likely to move and more likely to</u> <u>build assets</u> over time.

Homeowners: Overall, most veterans in Wisconsin (80%, 242,448) lived in owner-occupied housing units in 2019, a considerably higher rate than for those who never served (71%). This gap may in part be due to home loans available through the Veterans Benefits Administration, which make it easier for qualified veterans to purchase a home as they require no down payment and offer low interest rates and limited closing costs. In 2019 alone, there were 4,241 VA purchase loans in Wisconsin. Yet homeownership alone does not ensure financial stability: 17% of veterans living in owner-occupied housing were below the ALICE Threshold.



There were also large differences in homeownership by income. Not surprisingly, veterans below the ALICE Threshold had a lower homeownership rate than veterans above the Threshold (66% vs. 84%). In terms of race/ethnicity, overall, military service and veteran's assistance increased rates of homeownership for racial/ethnic groups and <u>reduced gaps between</u> them, compared to those who never served. But notably, there continued to be large gaps by race/ethnicity for veterans below the ALICE Threshold. For example, 82% of American Indian/Alaska Native and 69% of White veterans below the Threshold lived in owner-occupied housing, compared to 31% of Black and 32% of Hispanic veterans in Wisconsin in 2019. Yet for all racial/ethnic groups, veterans below the Threshold still had a higher rate of homeownership than those who never served.

Homeownership by Veteran Status and Race/Ethnicity, Wisconsin, 2019	Percent Veterans Below ALICE Threshold who are Homeowners	Percent Never Served Below ALICE Threshold who are Homeowners	
American Indian/Alaska Native	82%	35%	
Black	31%	13%	
Hispanic	32%	31%	
Two or More Races	48%	40%	
White	69%	54%	

Renters: In 2019, 20% of veterans (61,088) lived in rental housing in Wisconsin. Veterans who rent had a much higher rate of financial hardship (35% below the Threshold) than veterans who lived in owner-occupied housing (17%).

In 2019, veterans below the ALICE Threshold in Wisconsin who were young, Black, or Hispanic were more likely to be renters: 78% of veterans age 17–24 and 63% of veterans age 25–44 below the Threshold were renters, as were 69% of Black and 68% of Hispanic veterans below the Threshold. In comparison, 21% of veterans age 75 or older and 31% of White veterans below the Threshold were renters.

Cost Burden: Veterans who are housing cost burdened (paying more than 35% of income on rent or mortgage plus utilities, taxes, and insurance) are more likely to experience <u>housing insecurity</u> and are therefore also at <u>greater risk of becoming homeless</u>.

Overall, 58% of veterans below the ALICE Threshold in rental housing and 37% of veterans below the Threshold in owner-occupied housing in Wisconsin were cost burdened in 2019. Although these rates of housing cost burden were similar to those for people below the Threshold who never served (58% for renters and 39% for owners), they are still much higher than for veterans above the Threshold (6% cost burden for renters and 4% for owners).



The percentage of veterans below the ALICE Threshold who were housing cost burdened varied across races and ethnicities in Wisconsin: 65% of Black and 78% of Hispanic veterans below the Threshold were housing cost burdened, compared to 42% of White veterans below the Threshold.

Among neighboring states, Iowa had the highest rate of rent burden for veterans below the ALICE Threshold (60%) and Illinois had the highest rate of owner cost burden for veterans below the Threshold (44%). Wisconsin ranked second-highest for both rent burden and owner cost burden (at 58% and 37%, respectively).

Access to Technology

Access to the internet, digital devices, and assistive technology can be a lifeline for veterans, yet there are digital divides by income, race/ethnicity, disability status, and location. While internet access has become almost ubiguitous across the U.S., in Wisconsin in 2019, veterans below the ALICE Threshold had some of the lowest access rates, even to the most common technological device: a smartphone. Only 55% of veterans below the Threshold in Wisconsin had a smartphone, compared to 77% of people below the Threshold who never served. In addition, veterans are more likely to have disabilities, and people with disabilities are less likely than people without to own a computer or to have internet access. Veterans are also overrepresented in rural communities, where internet access is generally less available.

Nationwide in 2019, 89% of veterans had some type of internet access at home, compared to 86% in Wisconsin. Rates were lower for veterans below the ALICE Threshold in Wisconsin (69%), and lower still for veterans with disabilities below the Threshold (63%). And with the increase in remote work and education, a high-speed internet connection has become more important; yet only 66% of veterans in Wisconsin had high-speed internet in 2019, and that percentage decreased to 46% for those below the Threshold. The rate was even lower for veterans with disabilities below the Threshold in Wisconsin (39%) who would especially benefit from access to technology, from assistive devices to telemedicine.

Access to high-speed internet varied by location. Highspeed internet access for veterans below the ALICE Threshold was highest in central Madison (with all veterans below the Threshold having access) and lowest in northeastern Milwaukee County and Sheboygan County, where less than 10% of veterans below the Threshold had high-speed access.

Public Assistance

For a <u>variety of reasons</u>, public assistance does not reach all people in households that are struggling. While most people in poverty are eligible, those in ALICE households often earn too much to qualify for assistance. In addition, income and asset limits for public assistance can create "<u>benefits cliffs</u>" that limit economic mobility.



For example, the income eligibility threshold for one of the most far-reaching public assistance programs in the U.S., the <u>Supplemental Nutrition Assistance Program</u> (SNAP, formerly food stamps), is generally <u>130%</u> of the FPL. Even though all veterans living in households with income below the FPL should be covered by SNAP, only 26% of veterans in poverty (3,887), and a mere 14% of veterans in ALICE households (6,896), participated in this program in Wisconsin in 2019. This means that despite <u>efforts to increase veterans' utilization</u> –

including reducing stigma, increasing awareness, and targeting groups at risk of food insufficiency – 52,520 veterans whose families were struggling to make ends meet in Wisconsin did not participate in SNAP. SNAP coverage of veterans below the ALICE Threshold varied across neighboring states, from 9% in Minnesota to 23% in Illinois, compared to 17% in Wisconsin.

The VA provides disability compensation for an illness or injury that was caused by or became worse due to active military service. Benefits are based on the severity of the veteran's service-connected disabilities; the more severe, the higher the VA disability rating, up to a maximum of 100%. Yet even with a 50% rating, which covers disabilities such as PTSD, impaired memory, and panic attacks, in 2019, the amount of the disability benefit did not come close to covering the cost of the ALICE Household Survival Budget anywhere in Wisconsin. For example, a veteran with a disability rating of 50% living with a spouse and a child received only \$12,316 in 2019. The actual cost of basic needs was several times that, with the average Household Survival Budget for a family of three ranging from nearly \$41,870 in Shawano County to just over \$55,470 in Pierce County.



Veterans with disabilities may also be eligible for <u>Social</u> <u>Security Administration benefits</u> along with or as an alternative to their VA benefits. Unlike VA benefits, SSI and SSDI do not require a recipient's disability to be service-related. Yet to qualify, the disability must be expected to last for 12 months or longer and impact gainful employment. Veterans may also access Medicaid and Medicare health benefits when eligible for SSI and SSDI. Yet rules for participation are complex and impact payments and participation. For example, in 2019, only 5% of veterans below the ALICE Threshold in the U.S. received SSI payments.

Health Insurance

Access to health insurance is critical to both wellness and financial stability for veterans. Almost all veterans in Wisconsin (98%) had some form of health insurance in 2019, and many had more than one type. Because of Medicare, all senior veterans in Wisconsin had health insurance. For veterans under age 65, 5% had no health insurance, a lower rate than for people who never served (8%). Of veterans without health insurance in Wisconsin, 24% were below the ALICE Threshold.



Most veterans under age 65 in Wisconsin had private health insurance (77%), a lower rate than among those who never served (80%). Of veterans with private insurance in this age group, 9% were below the ALICE Threshold.

At the same time, 25,246 veterans under age 65 in Wisconsin relied on public health insurance (Medicaid and/or Medicare) or military health plans (<u>TRICARE</u> and/or <u>VA health care</u>) in 2019. Of those, over one-third (36%) were below the ALICE Threshold. However, not all veterans struggling to make ends meet were covered by these health insurance programs: 29% of veterans age 17–64 and living below the Threshold in Wisconsin (5,754) were not enrolled in Medicaid, Medicare, TRICARE, or VA health care in 2019.

Nationally, veterans with disabilities were more likely to be enrolled in a TRICARE/VA program than veterans without disabilities below the ALICE Threshold. However, rates were similar for veterans with and without disabilities in Wisconsin (47% and 49%, respectively).

Among neighboring states, the percentage of veterans (age 17–64) below the ALICE Threshold not enrolled in a TRICARE/VA health care program ranged from 53% in Wisconsin to 58% in Michigan.

IMPACT OF THE PANDEMIC

The inequities and barriers to financial stability that many veterans face were exacerbated during the dual health and economic crises of the COVID-19 pandemic. For veterans below the ALICE Threshold, there were additional challenges related to limited income/savings and meeting basic needs — challenges that are hidden by national averages.



For many veterans with disabilities, the <u>challenges</u> were even more substantial, and included a higher susceptibility to severe illness and death, limited options for those in congregate settings to transition to community settings, an extensive shortage of direct care and support workers, and additional costs related to personal assistance, home accommodations, and transportation.

As shown in our 2021 report <u>The Pandemic Divide</u>, households below the ALICE Threshold suffered disproportionately during the pandemic. Expanding on these findings, we report our analysis of the Federal Reserve Board's <u>Survey of Household Economics and</u> <u>Decisionmaking</u> (SHED) (October–November 2021), which reveals that veterans below the ALICE Threshold were more likely than veterans above the Threshold to be adversely impacted by the pandemic:


• **Difficulty getting by financially:** Overall, 17% of veterans in the U.S. reported that they were struggling financially (finding it difficult to get by or just getting by), compared to 23% of people who never served. Yet there was a large gap by income: Below the ALICE Threshold, 36% of veterans and 41% of people who never served were struggling, compared to 10% of veterans above the Threshold.

- Change in financial status: While many veterans in the U.S. (43%) reported that their household financial status did not change much over the last two years, the pandemic has been tough on veterans who were already struggling to afford the basics: 29% of veterans below the ALICE Threshold reported being worse off (much worse off or somewhat worse off) than 12 months ago, and 33% reported being worse off than 24 months ago. Rates were similar for those who never served.
- Rainy day funds: Across the U.S., 71% of veterans reported that they had set aside emergency or rainy day funds that would cover their expenses for three months in the event of sickness, job loss, economic downturn, or another emergency. Yet there was a considerable difference according to income: Only half (49%) of veterans living below the ALICE Threshold had an emergency fund, compared to 80% of veterans above the Threshold. Rates for those who never served were substantially lower: Only 58% reported having a rainy day fund, and even fewer below the ALICE Threshold (38%) had one.
- Credit alternative financial services: Military personnel have long been <u>targeted for alternative</u> <u>financial products</u> such as nonbank money order or check cashing, payday loans, pawn shop loans, auto title loans, and tax refund advances. Nationally, veterans overall were slightly less likely than those who never served to use credit alternative financial services (14% vs. 16%).



Yet even with <u>legislation limiting the marketing and</u> <u>abuses of these services</u>, veterans below the ALICE Threshold were twice as likely as those above the Threshold to have used a credit alternative financial service in the last 12 months (22% vs. 11%). Rates were slightly higher for those below the Threshold who never served.

- Unexpected medical expenses: Veterans below the ALICE Threshold in the U.S. were more likely than those who never served to incur an unexpected major medical expense that they had to pay for out of pocket because it was not completely paid for by insurance (25% vs. 19%).
- Food insufficiency: Throughout the pandemic, many veterans struggled to afford food. Veterans below the ALICE Threshold in the U.S. were nearly five times as likely as veterans above the Threshold to have received free groceries or meals through a food pantry or religious or community organization (19% vs. 4%). Rates were similar for those who never served.



Mental health: Across the U.S., veterans below the ALICE Threshold were twice as likely as those above the Threshold to have needed mental health care or counseling but gone without because they couldn't afford it (6% vs. 3%). But rates were even higher for people who never served, both below and above the Threshold (14% vs. 5%). Mental health (or "invisible wound") conditions that go untreated can negatively impact personal and professional relationships, work productivity, quality of life, and overall wellbeing for both veterans and their families. Treating mental health issues early can also reduce additional adverse consequences and help contain costs of caregiving.

The <u>Military Times/Institute for Veterans and Military</u> Families 2020 Survey (March 26–March 31) also

documented widespread concern and need for additional resources during the pandemic. Nationwide, veterans reported that they would like access to and availability of medical care (77%); resources related to day-to-day life in their community (59%); assistance with veteran education, disability, health, and loan programs (44%); money management, insurance, tax assistance, and living assistance (41%); veterans' court services, available and accessible legal aid (35%); and access to and availability of mental health services (32%).

There were some key differences in need by gender and race/ethnicity. By gender, the percentage of females reporting that they would like resources was greater than for males in almost all categories. The biggest gaps were in access to and availability of services and resources for education (56% of females vs. 31% of males); access to and availability of services and resources for children's education (41% vs. 28%); and access to and availability of mental health services (54% vs. 31%).

By race/ethnicity, Black, Hispanic, American Indian/Alaska Native, Asian, and Native Hawaiian/Pacific Islander veterans – grouped together in the report as "minority" veterans – were more likely than White veterans to report needing medical care (82% vs. 76%), community support (64% vs. 58%), and benefits and claims assistance (60% vs. 41%).

The Wounded Warrior Project's (WWP) <u>Annual Warrior</u> <u>Survey</u> (June 2–August 30, 2021) provides additional national context about the needs of younger, more recent veterans (those who served post-9/11) who have a service-related mental or physical injury, illness, or wound. Overall, for these veterans, mental health problems were more than twice as common as physical problems.

For those who reported needing the aid or assistance of another due to an injury, health and/or mental health issue, their spouse was by far the most common caregiver (75%), followed by parents or siblings (8%) and children (3.5%). Hours of caregiving varied, with 43% needing less than 20 hours per week while 30% needed 40 hours per week or more.

LESSONS FROM ALICE VETERANS FOR ALL ALICE GROUPS

This first analysis of veterans living in financial hardship using the ALICE metrics finds that nationally in 2019, veterans were less likely to have income below the ALICE Threshold than those who never served in the military (27% vs. 35%). The same held true in Wisconsin: In 2019, 21% of veterans were below the ALICE Threshold, compared to 24% of those who never served. This difference begs the question: Are there unique characteristics, experiences, or benefits associated with military service or veteran status that promote increased financial stability?

The ALICE data suggest three factors that help explain veterans' relatively better financial status: Veterans are more likely to be working full time, to own their own home, and to have private health insurance and access to VA health care benefits and disability compensation.



Employment: Of people in the labor force in Wisconsin (age 17–64), veterans were more likely to have the stability of full-time employment (84%) than those who never served (78%).



Homeownership: Overall, most veterans in Wisconsin (80%) lived in owner-occupied housing units in 2019, a higher rate than for those who never served (71%). This gap may in part be explained by the fact that veterans as a group are older, and homeownership increases with age. But even for those in their prime working years (age 25–64), veterans fared slightly better: 73% of veterans owned their own home, compared to 71% of those who never served.



Health coverage and benefits: Most veterans under age 65 in Wisconsin had private health insurance (77%), a lower rate than among those who never served (80%). However, 43% of veterans were enrolled in TRICARE or VA health care – programs that can be combined with private insurance and Medicare or Medicaid for those who are eligible, to provide more comprehensive health coverage.

VA health care benefits, along with disability compensation, are critical resources for veterans with disabilities. Veterans are more likely to have disabilities than those who never served, and the presence of disabilities is one of the biggest drivers of financial hardship. Yet in Wisconsin in 2019, veterans with disabilities were much less likely to face financial hardship: 32% of veterans with disabilities and 19% of veterans with service-related disabilities lived in a household with income below the ALICE Threshold, compared to 44% of those with disabilities who never served.

This *ALICE in Focus:* Veterans research also suggests that veteran status may contribute to reducing, but not eliminating, financial hardship in certain populations. For example, in Wisconsin in 2019, the rates of financial hardship were lower for American Indian/Alaska Native, Asian, Black, and Hispanic veterans and veterans of two or more races than for their counterparts who never served.

The transition from military to civilian life as a veteran is not free of challenges, and the benefits of service and veteran status are not experienced equally across all populations. Yet these findings suggest that more research would be worthwhile to better understand veterans' experience and the supports they receive, and to identify how these could be transferred to the general population in order to reduce financial hardship for all.

ALICE IN FOCUS: VETERANS - INCOME STATUS BY STATE, 2019

	TOTAL		Household Income Status			
State F	% of Total Population who are Veterans	Number of Veterans	% Veterans, Poverty	% Veterans, ALICE	% Veterans, Below ALICE Threshold	
United States	7%	17,036,153	6%	21%	27%	
Alabama	8%	312,071	8%	21%	28%	
Alaska	11%	56,571	7%	16%	23%	
Arizona	8%	472,177	5%	20%	26%	
Arkansas	8%	179,631	8%	26%	34%	
California	5%	1,434,850	5%	25%	30%	
Colorado	8%	361,567	5%	23%	28%	
Connecticut	5%	146,634	5%	18%	23%	
Delaware	9%	69,087	6%	19%	25%	
D.C.	4%	24,154	4%	23%	27%	
Florida	8%	1,373,676	6%	23%	29%	
Georgia	8%	606,556	6%	28%	34%	
Hawaii	8%	92,046	5%	22%	27%	
Idaho	9%	120,631	5%	20%	25%	
Illinois	5%	514,250	6%	17%	23%	
Indiana	7%	360,040	6%	18%	24%	
lowa	7%	171,823	7%	16%	23%	
Kansas	8%	165,361	6%	18%	24%	
Kentucky	7%	244,901	9%	21%	30%	
Louisiana	6%	224,516	9%	27%	36%	
Maine	9%	97,405	5%	22%	28%	
Maryland	7%	345,821	5%	19%	24%	
Massachusetts	5%	269,657	5%	27%	32%	
Michigan	7%	511,490	6%	20%	26%	
Minnesota	6%	266,567	4%	19%	20%	
Mississippi	7%	150,479	8%	23%	31%	
Missouri	8%	377,212	6%	24%	30%	
Montana	10%	83,444	6%	25%	31%	
Nebraska	8%	113,541	5%	18%	23%	
Nevada	9%	207,548	7%	19%	26%	
New Hampshire	8%	90,517	5%	27%	32%	
New Jersey	4%	294,717	4%	20%	24%	
New Mexico	8%	132,596	7%	19%	26%	
New York	4%	640,136	7%	23%	30%	
North Carolina	8%	626,509	6%	21%	27%	
North Dakota	8%	45,364	4%	18%	22%	
Ohio	7%	645,258	6%	19%	22%	
Oklahoma	9%	254,360	8%	18%	27%	
Oregon	8%	257,227	6%	29%	34%	
Pennsylvania	7%	699,207	6%	21%	27%	
Rhode Island	6%	47,537	6%	26%	31%	
South Carolina	9%	345,714	6%	20%	27%	
South Dakota	9%	57,706	5%	18%	23%	
Tennessee	8%	407,811	7%	24%	32%	
Texas	6%	1,372,427	6%	19%	25%	
Utah	5%	1,372,427	5%	17%	22%	
Vermont	7%	32,307	4%	26%	30%	
Virginia	10%	649,113	4%	20%	24%	
Washington	9%	505,867	4%	18%	22%	
West Virginia	9%	120,459	7%	22%	22%	
Wisconsin	9% 7%	303,536	<u> </u>	16%	29%	
Wyoming	9%	41,482	5% 9%	13%	21%	

ALICE IN FOCUS: VETERANS - KEY INDICATORS BY STATE, 2019

	TOTAL	Rent Burden	Owner Cost Burden	Internet	SNAP
State	Number of Veterans Below ALICE Threshold	% Veterans Below ALICE Threshold Paying 35% or More on Rent	% Veterans Below ALICE Threshold Paying 35% or More on Mortgage, Utilities, Taxes, Insurance	% Veterans Below ALICE Threshold With High- Speed Internet Access	% Veterans Below ALICE Threshold Participating in SNAP
United States	4,652,047	55%	36%	58%	16%
Alabama	88,459	54%	30%	46%	15%
Alaska	12,841	24%	50%	49%	17%
Arizona	121,511	52%	35%	59%	15%
Arkansas	61,054	31%	25%	48%	10%
California	430,451	62%	44%	66%	12%
Colorado	101,945	63%	39%	64%	14%
Connecticut	33,472	57%	50%	59%	17%
Delaware	17,465	59%	35%	64%	17%
D.C.	6,583	63%	44%	45%	13%
Florida	400,837	59%	37%	63%	15%
Georgia	203,205	47%	31%	62%	15%
Hawaii	24,675	66%	42%	63%	19%
Idaho	30,019	58%	38%	47%	17%
Illinois	120,656	51%	44%	49%	23%
Indiana	87,904	54%	32%	51%	14%
lowa	39,115	60%	33%	49%	19%
Kansas	39,560	50%	30%	54%	12%
Kentucky	74,304	49%	33%	52%	16%
Louisiana	80,928	50%	28%	52%	13%
Maine	26,908	41%	33%	57%	13%
Maryland	82,145	59%	40%	62%	16%
Massachusetts	85,328	57%	41%	64%	13%
Michigan	132,415	57%	33%	53%	16%
Minnesota	63,323	49%	35%	53%	9%
Mississippi	46,169	36%	26%	42%	17%
Missouri	112,929	46%	32%	51%	16%
Montana	25,595	45%	32%	52%	15%
Nebraska	26,083	43%	33%	56%	17%
Nevada	53,527	71%	41%	61%	17%
New Hampshire	28,723	46%	40%	65%	7%
New Jersey	71,732	64%	51%	60%	13%
New Mexico	34,973	41%	34%	49%	19%
New York	192,018	56%	39%	58%	22%
North Carolina	171,809	54%	35%	59%	16%
North Dakota	10,136	55%	41%	55%	8%
Ohio	156,518	55%	33%	56%	19%
Oklahoma	67,612	46%	32%	50%	18%
Oregon	88,649	62%	38%	64%	19%
Pennsylvania	188,874	54%	36%	54%	20%
Rhode Island	14,898	46%	45%	63%	16%
South Carolina	93,787	44%	30%	56%	13%
South Dakota	13,275	56%	18%	50%	20%
Tennessee	128,525	43%	27%	54%	15%
Texas	349,545	57%	35%	57%	17%
Utah	25,312	56%	38%	58%	9%
Vermont	9,679	15%	40%	62%	19%
Virginia	156,004	56%	38%	60%	11%
Washington	113,085	59%	46%	66%	18%
West Virginia	34,977	38%	21%	46%	19%
Wisconsin	63,303	58%	37%	46%	17%
Wyoming	9,207	58%	41%	46%	8%

NEXT STEPS

Capturing the true extent of financial hardship among veterans is critical for the appropriate allocation of funds for programs in areas such as education, health care, food access, housing, and employment. There's a lot more to be done to change the trajectory for veterans who are struggling to make ends meet. Visit <u>UnitedForALICE.org</u> to learn more, then share this data with stakeholders in your community.

Learn more with:

- The <u>ALICE Veterans Data Dashboard</u>, to dig deeper into demographics and local geographies
- <u>Resources related to veterans and financial hardship</u>, including the references linked in this Research Brief, as well as additional resources that offer important context and even deeper analysis
- <u>The Pandemic Divide: An ALICE Analysis of National COVID Surveys</u> (2021) and other resources on the <u>COVID-19 and ALICE</u> webpage, to see the impacts of the pandemic on ALICE
- The <u>ALICE Wage Tool</u>, to explore wage levels by geography and occupation

Connect with stakeholders:

- <u>Contact your local United Way</u> for support and volunteer opportunities.
- <u>Connect with members of the committees that support this work</u>, including the ALICE in Focus National Research Advisory Committee for Veterans, and the ALICE in Focus National Leadership Committee for Veterans.
- Find your state and federal representatives and see ALICE household data by legislative district with our <u>ALICE Legislative District Tool</u>.

Be an ally and advocate for better data:

- Advocate for more accurate data collection by the <u>U.S. Census Bureau</u> for veterans who have been <u>historically undercounted</u>, including (but not limited to) people experiencing homelessness, people of color, individuals who identify as LGBTQ+, and people in low-income and hard-to-count geographic areas.
- Support improved <u>veteran demographic data collection</u>, analysis, and data sharing by the VA to enhance understanding of the veteran population and their specific needs.

United For ALICE is a driver of innovative research and action around financial hardship, with a commitment to <u>racial and</u> <u>economic justice</u> for ALICE. The ALICE data and analysis are shared with United Ways, corporations, foundations, government, and nonprofits, to inform policy and promote positive change. The **ALICE in Focus Series** utilizes ALICE measures to analyze the U.S. Census Bureau's American Community Survey (ACS) Public Use Microdata Samples (PUMS). For more details about the methodology for the ALICE in Focus Series, go to <u>UnitedForALICE.org/Methodology</u>.

United For ALICE partners with <u>United Way of Wisconsin</u> to bring the ALICE research to Wisconsin, and this work is sponsored by the U.S. Venture/Schmidt Family Foundation.





United Way of Wisconsin

© Copyright 2009-2022 United Way of Northern New Jersey. All rights reserved.